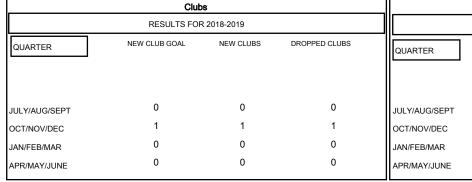


## MONTHLY MEMBERSHIP PROGRESS REPORT

District 9 SE

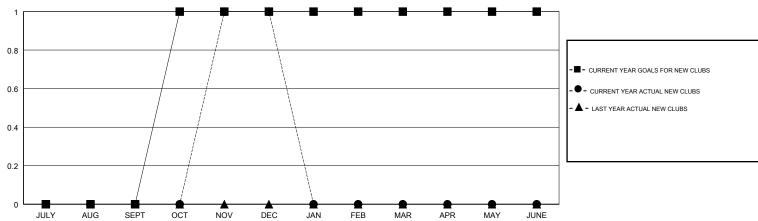
Results as of: 12/31/2018

## GMT: OPEN LOCATION IOWA GMT CA Clubs Members

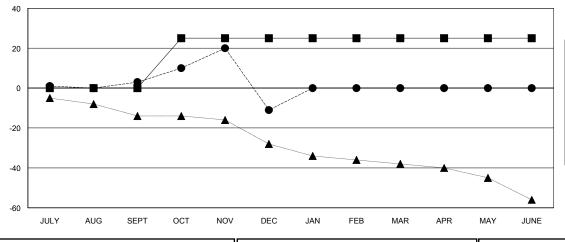


Monboro						
RESULTS FOR 2018-2019						
QUARTER	MEMBER GROWTH NET GOAL	MEMBER GROWTH ACTUAL	DROPPED MEMBERS ACTUAL (including transfers)			
JULY/AUG/SEPT	0	12	7			
OCT/NOV/DEC	25	35	49			
JAN/FEB/MAR	0	0	0			
APR/MAY/JUNE	0	0	0			

## GOALS AND ACTUAL NEW CLUBS CUMULATIVE



## GOALS AND ACTUAL MEMBERS CUMULATIVE



-■- MEMBER GROWTH NET GOAL
- ● - MEMBER GROWTH ACTUAL
- ▲ - LAST YEAR MEMBERSHIP ACTUAL

DROPPED CLUBS: 1	
DROPPED MEMBERS	
DECEASED	3
CLUB CANCELLED	9
OTHER	44
TOTAL	56

17 CLUBS OF 49 ADDED 1 OR MORE	GEN
NEW MEMBERS	
	FEM
	Won
	il

	TOTAL F
CLICK HERE FOR CUMULATIVE	
MEMBERSHIP DATA	

l	GENDER DISTI	RIBUTION	
l	MALE	777 (69.87%)	
l	FEMALE	335 (30.13%)	
	Women Percentage	e Fiscal Year Goal: 32%	
ĺ	TOTAL FAMILY UNIT	MEMBERS	233
I			

FAMILY MEMBERS PAYING HALF	117
DUES	